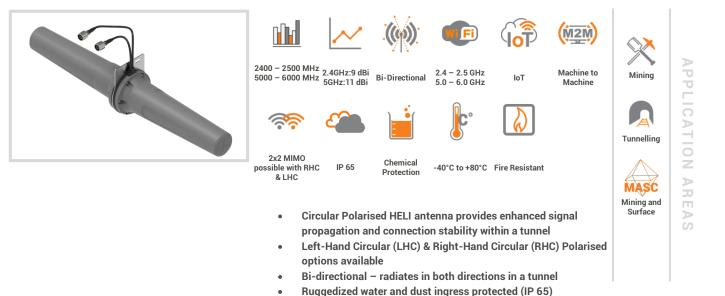


HELI-19

ANTENNAS | HELI-19 SERIES

CIRCULAR POLARISED, BI-DIRECTIONAL MINE/TUNNEL ANTENNA

Dual-band Wi-Fi; 2400 - 2500 MHz, 9 dBi; 5000 - 6000 MHz, 11 dBi



Ideal for Mining & Tunnel M2M and IoT deployments

Product Overview

The HELI-19 forms part of a series of Mini-HELI antennas. These antennas are only mini in size relative to their bigger brothers, the HELI-3, HELI-4 & HELI-8, but offer medium to high gain, which makes these antennas ideal for mining tunnels where IoT/M2M connectivity is deployed and can also be used for coverage into the stopes.

The HELI-19 is a dual-band 2.4 GHz and 5 GHz Wi-Fi antenna, radiating in both directions (i.e. bi-directional). This makes them ideal for the coverage of both Wi-Fi bands in mining and other type of tunnels. These antennas are typically used for the deployment of IoT within the tunnel to provide telemetry and mine automation. These antennas are available in both Left-Hand Circular (LHC) & Right-Hand Circular (RHC) polarised antenna elements to provide optimal decorrelation within a MIMO deployment when using the BRKT-45, resulting in optimum performance. The decorrelation is due to the polarisation difference and spatial diversity, between the two antenna elements, which enhances MIMO performance and RF reliability within a mining tunnel. The dual-band Wi-Fi connection propagates around tunnel bends in a Non-Line of Sight scenario and provides immunity to many Wi-Fi signal disrupting objects such as trains and drilling machinery which appear to obscure the tunnel.

Features

- Dual port 2.4 GHz and 5 GHz Wi-Fi antenna
- This antenna is especially designed for mining and other types of tunnels where rapid extension of network is required
- Bi-directional radiates in both directions in a tunnel
- Left & Right-hand Circular Polarised available (for MIMO)
- Intrinsically safe version available on request

Application Areas

- Supplementing fibre/leaky feeder cable "Hotspots" to areas to enhance mobility or extend networks to inaccessible areas
- Underground telemetry and automation
- Creating of complete underground in tunnel wide data networks and internet/LTE connectivity
- Seamless connection to personnel using cellular phones and smart devices and tablets



2x HELI-19 antennas mounted on the BRKT-45 for MIMO application



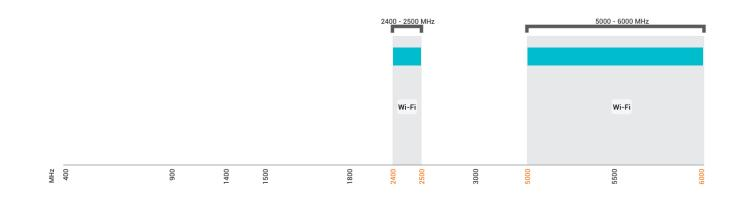
DMMM

BEYOND A CONNECTED LIFE



Frequency Bands

The HELI-19 is a Wi-Fi / ISM antenna that works from 2400 - 2500 MHz | and 5000 - 6000 MHz |



Indicates the Wi-Fi bands on which HELI-19 works

Antenna Overview

		DUALBAND
Port	1	2
Frequency Bands	2400 – 2500 MHz	5000 – 6000 MHz
Peak Gain	9 dBi	11 dBi
Coax Cable Type	RG-141	RG-141
Coax Cable Length	400mm	400mm
Connector Type	N-Type (M)	N-Type (M)

 $\ast \mbox{The coax}$ cable & connector are factory mounted to the antenna



D MINING TINIC

BEYOND A CONNECTED LIFE

Electrical Specification	
Frequency Bands:	2400 MHz - 2500 MHz
	5000 MHz - 6000 MHz
Gain (Max):	9 dBi for 2400 MHz – 2500 MHz
	11 dBi for 5000 MHz - 6000 MHz
VSWR:	<2:1
	Over 90% of the band
Feed Power Handling:	30 W
Input Impedance:	50 Ohm (nominal)
Polarisation:	Circular Polarised (LHC or RHC)
Coax Cable Loss:	0.84 dB /m @ 2.4 GHz
	1.47 dB /m @ 6 GHz
DC Short:	N/A
Product Box Content	
Antenna:	A-HELI-0019-V3-01
Ordering Information	
Commercial name:	HELI-19
a) Right-hand Circular Version	
Order product code:	A-HELI-0019-V3-01-F
EAN number:	6009710921425
b) Left-hand Circular Version	
Order product code:	A-HELI-0019-V3-01-L
EAN number:	6009710921418

Note: For MIMO application, order both Right-Hand Circular and Left-Hand Circular antennas.

Mechanical Specification	on
Product Dimensions:	631 mm x 143 mm x 116 mm
Packaged Dimensions:	660mm x 165mm x 140mm
Weight:	0.70 kg
Packaged Weight:	1.3 kg
Radome Material:	UV Stable ASA
Radome Colour:	Grey
	Pantone-424C
Mounting Type:	Ceiling mounted

Environmental Specifications, Certification & Approvals

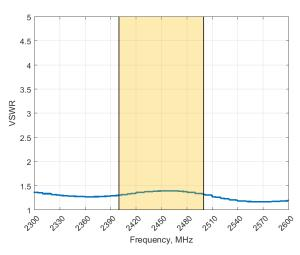
Wind Survival:	≤120 km/h
Temperature Range (Operating):	-40°C to +80°C
Environmental Conditions:	Outdoor/Indoor
Water Ingress Protection Ratio/Star	ndard: IP 65
Salt Spray:	MIL-STD 810G/ASTM B117
Operating Relative Humidity:	Up to 98%
Storage Humidity:	5% to 95% - non-condensing
Storage Temperature:	-40°C to +80°C
Enclosure Flammability Rating:	UL 94-HB
Impact Resistance:	IK 08
Product Safety & C Environmental:	complies with CE and RoHS standards





Antenna Performance Plots

VSWR: 2400 - 2500 MHz



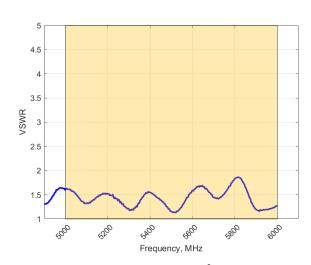
Voltage Standing Wave Ratio (VSWR)*

VSWR is a measure of how efficiently radio-frequency power is transmitted from a power source, through a transmission line, into a load. In an ideal system, 100% of the energy is transmitted which corresponds to a VSWR of 1:1.

The HELI-19 delivers superior performance across all bands with a VSWR of <1.5:1.

*VSWR measured with 400mm low loss cable

VSWR: 5000 - 6000 MHz



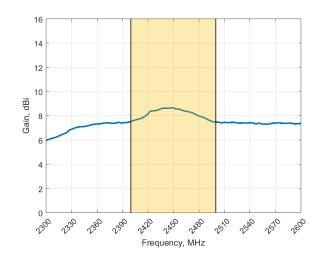
Voltage Standing Wave Ratio (VSWR)*

VSWR is a measure of how efficiently radio-frequency power is transmitted from a power source, through a transmission line, into a load. In an ideal system, 100% of the energy is transmitted which corresponds to a VSWR of 1:1.

The HELI-19 delivers superior performance across all bands with a VSWR of <2:1.

*VSWR measured with 400mm low loss cable



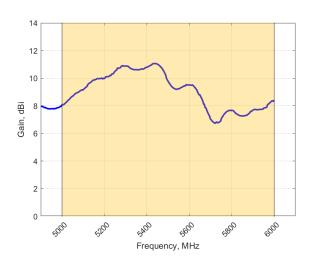


Gain⁺ in dBi

9 dBi is the peak gain across all bands from 2400 - 2500 MHz

*Antenna gain measured with circular polarised standard antenna

GAIN (EXCLUDING CABLE LOSS): 5000 - 6000 MHz



Gain⁺ in dBi

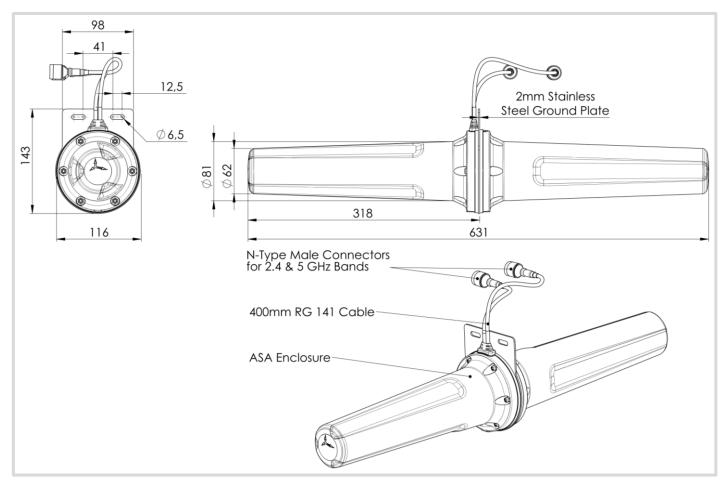
11 dBi is the peak gain across all bands from 5000 - 6000 MHz

*Antenna gain measured with circular polarised standard antenna



BEYOND A CONNECTED LIFE

Technical Drawings

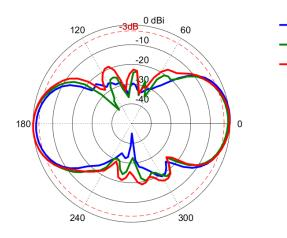




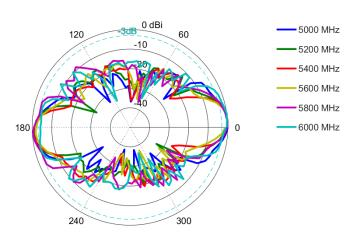
BEYOND A CONNECTED LIFE

Radiation Patterns

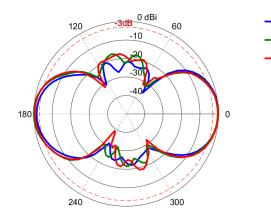




Azimuth Port 2: 5000 - 6000 MHz



Elevation Port 1: 2400 – 2500 MHz



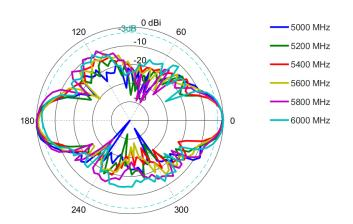
2400 MHz 2450 MHz 2500 MHz

- 2400 MHz

- 2450 MHz

- 2500 MHz

Elevation Port 2: 5000 - 6000 MHz





BEYOND A CONNECTED LIFE

Antenna Assembly Options




1. 2 X 2 MIMO Application: Complete assemblies available with antennas and brackets:

A-HELI-0022-V2-01 consists of:

- A-HELI-0019-V3-01-L _ Left-Hand, Circular polarised bi-directional antenna
- A-HELI-0019-V3-01-R _ Right-Hand, Circular polarised bi-directional antenna
- A-BRKT-045-V2-01 _ Ceiling Mount, swivel bracket

A-HELI-0022-V2-02 consists of:

- A-HELI-0019-V3-01-L _ Left-Hand, Circular polarised bi-directional antenna
- A-HELI-0019-V3-01-R_ Right-Hand, Circular polarised bi-directional antenna
- A-BRKT-045-V2-01 _ Ceiling Mount, swivel bracket
- A-BRKT-047-V2-01 _ Mine roof bolt attachment accessory



2. 4 X 4 MIMO Application: Complete assemblies available with antennas and brackets: A-HELI-0042-V1-01 consists of:

- 2 x A-HELI-0019-V3-01-L _ Left-Hand, Circular polarised bi-directional antenna
- 2 x A-HELI-0019-V3-01-R _ Right-Hand, Circular polarised bi-directional antenna
- A-BRKT-046-V2-01 _ Ceiling Mount, swivel bracket

A-HELI-0042-V1-02 consists of:

- 2 x A-HELI-0019-V3-01-L _ Left-Hand, Circular polarised bi-directional antenna
- 2 x A-HELI-0019-V3-01-R_ Right-Hand, Circular polarised bi-directional antenna
- A-BRKT-046-V2-01 _ Ceiling Mount, swivel bracket
- A-BRKT-047-V2-01 _ Mine roof bolt attachment accessory



Mounting Options





Base Mount

The antenna can be suspended directly using the two slots on its base.

Ceiling Mount (MIMO) - Optional

An optional multi-directional swivel bracket is available for mounting 2 x miniHELI antennas (right-hand circular and left-hand circular polarised antennas) to a ceiling for MIMO application.

This option uses A-BRKT-045-V2-01.

Ceiling Mount (MIMO) - Optional

An optional multi-directional swivel bracket is available for mounting 4 x miniHELI antennas (2 x right-hand circular and 2 x left-hand circular polarised antennas) to a ceiling for MIMO application.

This option uses A-BRKT-046-V2-01.



Roof Bolt Mount (MIMO) - Optional

This optional 20mm roof bolt mounting bracket attachment is used in conjunction with BRKT-45 for mounting to standard mine roof bolts.

This option uses A-BRKT-047-V2-01.


8

BEYOND A CONNECTED LIFE



DMMMARTING

BEYOND A CONNECTED LIFE



Roof Bolt Mount (MIMO) - Optional

This optional 20mm roof bolt mounting bracket attachment is used in conjunction with BRKT-46 for mounting to standard mine roof bolts.

This option uses A-BRKT-047-V2-01.



Additional Accessories



See accessories technical specifications on <u>www.poynting.tech</u>

CONTACT POYNTING

Poynting Antennas (Pty) Ltd - Head Office

Unit 4, N1 Industrial Park, Landmarks Avenue, Samrand, 0157, South Africa Phone: +27 (0) 12 657 0050 E-mail: info@poynting.tech International Email: sales-global@poynting.tech

Poynting Europe

Regus Business Center Neue Messe Riem Kronstadter Straße 4 81677 München Germany Phone: +49 89 7453 9002 E-mail: sales-europe@poynting.tech

Poynting USA

1804 Owen Court, Suite 104, Mansfield, TX 76063 USA Phone: +1 817 533-8130 E-mail: sales-us@poynting.tech